



Crystal Merchandiser® RVMC24UN Specs

Medium Temp Ultra Narrow Reach-In Remote Display Cases

2-Door Ultra Narrow; 2-Door and 3-Door Back-to-Back (BB) Cases

Quick Specs

Energy (Btu/h per Door)* Standard: 410 at 28°F Evaporator *when used with parallel rack system

Merchandising (2-Door) Facings: 23.6 ft² Packout: 26.7 ft³ with 24" x 15" deep shelves

Features & Options

Go Green Remote cases ready for CO₂

High Humidity

Control climate challenges with our advanced humidity package

CoolView® Doors 24" wide x 74" tall CoolView® Ultra® Doors

LED Lighting ChillBrite®3500k or 4000k LED Lighting

Back-to-Back Cases

Save on floor space and energy by choosing a back-to-back case.

Additional Models

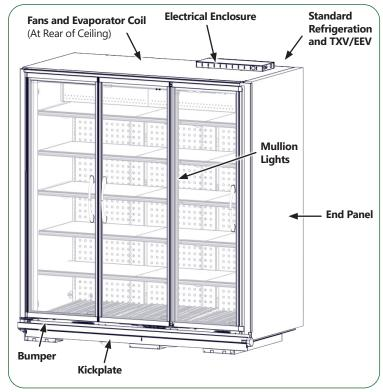
The Crystal medium temp with 24" French doors offers a standard, rear load, deep, deep rear load, ultra-narrow, and back-to-back ultra-narrow model





Produce







Manuals and Instructions: <u>https://www.zero-zone.com/rvmc-rvlc</u>



Specifications are subject to change without notice. All dimensions are nominal. Case designed to operate in an ambient temperature of 75°F and relative humidity of 55% or lower.





SS-78 Rev E • 3/20/2024 © 2024 Zero Zone, Inc. Page 1 of 5





Refrigeration Data¹

Set Points	Avg
Evaporator Temperature (°F) ²	28
Discharge Air Temperature (°F) (w/ 8°F Superheat)	33

Notes:

- 1. Crystal Merchandiser® Rear Load cases must be installed in front of the opening in a walk-in cooler.
- 2. For high-glide refrigerants, use dew point for unit sizing. Adjust evaporator pressure as needed to maintain discharge air temperatures.

	Lineup Data	Individual Case Data (Inclu	ncludes 1 pair of end panels)		
Energy Use with Parallel Rack System ³	Per Door Avg	2-Door	3-Door		
RVMC24UN Baseline Btu/h		930			
RVMC24BBUN Baseline Btu/h	410	930	1,360		
Energy Use with Condensing Unit ³	Per Door Avg	2-Door	3-Door		
RVMC24UN Baseline Btu/h		1,005			
RVM24BBUN Baseline Btu/h	440	1,005	1,470		
Btu/h Adders RVMC24UN	Per Door Avg	2-Door	3-Door		
Rail Heated Doors (Zero Zone CoolView® Ultra®)		+20			
Rail & Glass Heated Doors (Zero Zone CoolView® Ultra®)		+60			
Btu/h Adders RVMC24BBUN	Per Door Avg	2-Door	3-Door		
Rail Heated Doors (Zero Zone CoolView® Ultra®)	+10	+20	+30		
Rail & Glass Heated Doors (Zero Zone CoolView® Ultra®)	+30	+60	+90		

Notes:

3. Baseline Evaporator Btu/h based on LED lighting (Zero Zone ChillBrite® 4000K), no-energy doors (Zero Zone CoolView® Ultra®), and ECM or SSC electronic fan motors.

	Outlet	Outlet Size (in.)		
Refrigeration Piping: R-404A & R-448A ⁴	2-Door	3-Door		
Suction Line O.D. (Top Refrigeration Exit)	1/2	1/2		
Liquid Line O.D.	3/8	3/8		
Refrigeration Piping: CO ₂ ⁴	2-Door	3-Door		
Suction Line O.D. (Top Refrigeration Exit)	3/8	3/8		
Liquid Line O.D.	3/8	3/8		

Notes:

4. Read the Installation & Operation Manual for more about refrigeration piping to properly size individual risers for circuits of more than one case.





Electrical & Energy Data ⁵

Fan Motors (115V)	Per Do	or Avg	2-D	oor	3-D	oor
Number of Fans			2		2	
Fan Motors (115V) ⁵	Amps	Watts	Amps	Watts	Amps	Watts
High-Efficiency Electronic (ECM or SSC)	0.42	8	0.84	15	0.84	22
Lighting System (120V)	Amps	Watts	Amps	Watts	Amps	Watts
LED Lighting	0.15	18	0.30	36	0.48	58
Anti-Sweat Heat (115V)	Amps	Watts	Amps	Watts	Amps	Watts
Standard Energy Doors (Zero Zone CoolView [®] Ultra [®])	0.00	0	0.00	0	0.00	0
Rail Heated Doors (Zero Zone CoolView® Ultra®) ⁶	0.05	6	0.09	10	0.14	16
Rail & Glass Heated Doors (Zero Zone CoolView® Ultra®) ⁶	0.16	18	0.31	36	0.47	54

Notes:

- 5. Amps are based on electrical nameplate values. Watts are based on laboratory observations of actual energy use.
- 7. High-humidity package includes glass heat, rail heat, and mullion heat.

Physical Data

RVMC24UN Merchandising	2-Door	3-Door
Facings (ft. ²)	23.6	
Packout (ft. ³) 15" Shelves	26.7	
RVMC24BBUN Merchandising	2-Door	3-Door
Facings (ft. ²)	47.2	70.4
Packout (ft. ³) 15" Shelves	53.0	79.0
Shipping Weight without Solid End Panels	2-Door	3-Door
RVMC24UN Weight (lbs.)	580	
RVMC24BBUN Weight (lbs.)	1,100	1,650
Shipping Weight with Solid End Panels ⁸	2-Door	3-Door
RVMC24UN Weight (lbs.)	640	
RVMC24BBUN Weight (lbs.)	1,160	1,710

Notes:

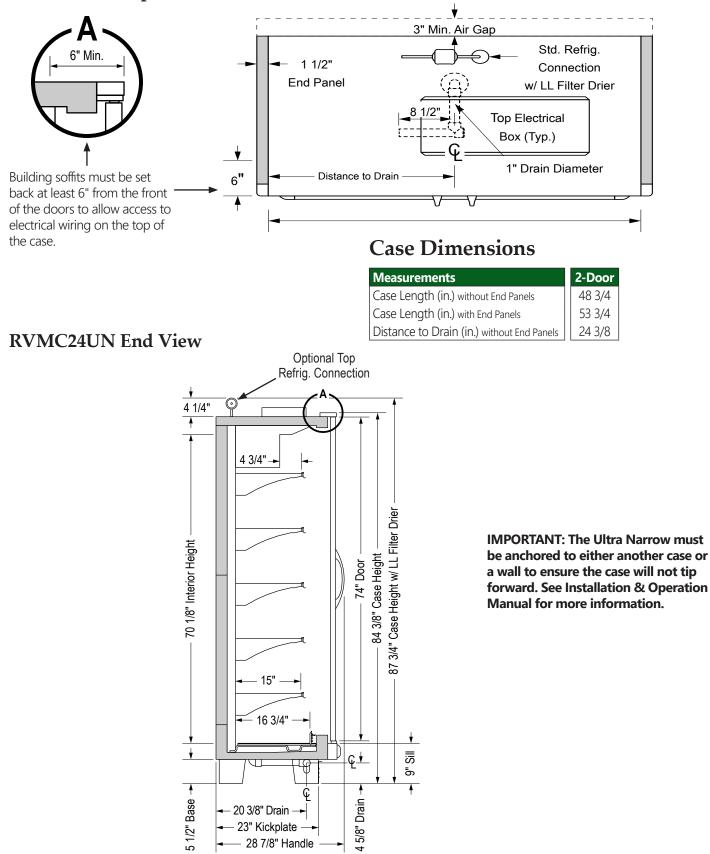
8. Each solid end panel: 30 lbs.



Crystal Merchandiser® RVMC24UN Remote Specs

RVMC24UN and RVMC24BBUN

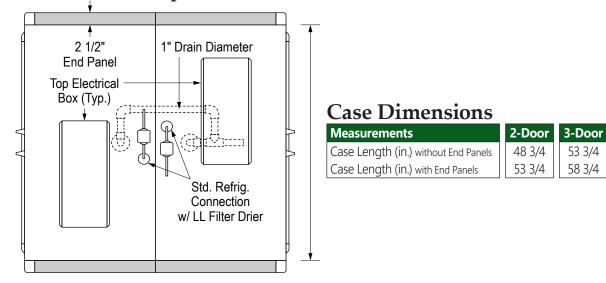
RVMC24UN Top View





Crystal Merchandiser® RVMC24UN Remote Specs

RVMC24BBUN Top View



RVMC24BBUN End View

